

## Resistive - Reactive Load Banks 1250 kVA - 1875 kVA • 0.80 Power Factor

## RL Series Resistive-Reactive Load Banks

**High Capacity** 

Ideal for testing and maintenance of large AC power systems at rated kVA

#### Weatherized & Self Contained

Built for harsh environments, the RL Series has a modular design with isolated resistive and reactive loads

Load Banks Direct, LLC is a leading manufacturer of high-capacity Load Banks. The RL Series Resistive-Reactive Load Banks offers a 0.80 power factor load



and is designed for testing large generators, switchgear, transformers and UPS systems. The structural skid with fork lift pockets allows for portability and is ideal for shipyards, power plants, OEMs and data centers. The RL Series is the perfect solution for regularly scheduled maintenance testing and commissioning of mission-critical standby emergency power systems where rated kVA, rated power factor and rated current testing is required.

### Inductive Load Elements | Reliable Every Time

The load inductors are iron core, copper wound, air-gap calibrated and are rated for continuous duty. RL Inductors are conservatively




designed to minimize power factor and waveform distortion. Each load inductor coil is air cooled and thermally protected with thermal switches embedded within each coil winding. Inductors are

treated with a highly durable VPI epoxy process and oven-cured for maximum reliability. The inductor load enclosure is constructed from heavy gauge steel with an independent ventilating system, and is interconnected to the resistive load through a sealed bus raceway. The load inductors are securely mounted to the structural base and are field replaceable.

#### PowerDyne™ Resistive Elements | When Quality Matters

PowerDyne™ Resistors are the most rugged in the industry and can handle the rigors of transit vibration and continuous testing. They are fully supported across their entire length within the air stream by stainless

steel support rods which are insulated with heavyduty, hightemperature ceramic insulators. Change in



resistance is minimized by maintaining conservative resistor designs. All load enclosures are constructed from heavy gauge steel with the highest quality durable powder-coat paint finish, and external stainless steel fasteners.

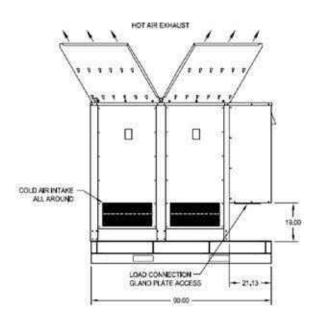
Our load banks.

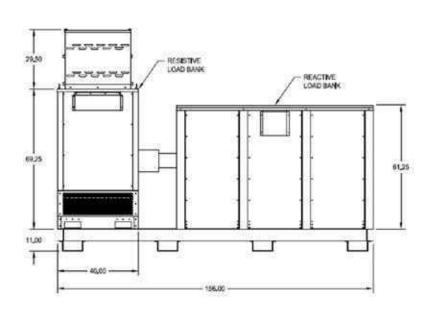
Your reliable electric power.



# Resistive - Reactive Load Banks 1250 kva - 1875 kva

#### **Outline Drawing**





### **Specifications**

#### **Standard Capacities**

kVA @ 0.80 pf	<u>kW</u>	<u>kVAR</u>
1250	1000	750
1500	1200	900
1562	1250	937.5
1875	1500	1125

#### **Standard Voltages**

480 Volts AC, 3-Phase, 60 Hertz 600 Volts AC, 3-phase, 60 Hertz

Resolution

3.75 kVAR/ 5 kW Side intake Vertical discharge

#### Cooling

(2) High-Performance 7.5 / 10 HP Blower Motors Wired to main input bus or to external source

#### **Power Wiring**

150C insulated, EPDM

#### **Dimensions**

90"W x 156"L x 110"H

#### **Power Connection**

Direct to plated bus bar

#### Weight

**Airflow** 

8000-12,000 lbs



Phone: +01 859.554.1534

Toll Free: 859-LBD-CALL (U.S. & Canada)

Fax: +01 859.554.2530

Email: sales@loadbanksdirect.com



without notice.